

Create a silhouette of your favorite character!

INSTRUCTIONS:

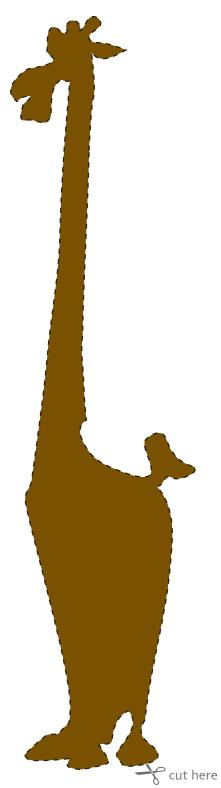
- 1. Print out all of the stencil pages.
- 2. Cut out all of the stencils along the dotted lines.
- 3. Remember to ask an adult for help when cutting!
- 4. Place a stencil on a piece of paper.
- 5. Use a pen, marker or crayon to color within the hole.


























 $\ensuremath{\mathbb{R}}$ 2005 DreamWorks Animation LLC and DreamWorks LLC. Madagascar TM DreamWorks Animation LLC. All Rights Reserved.









 $\ensuremath{\mathbb{R}}$ 2005 DreamWorks Animation LLC and DreamWorks LLC. Madagascar TM DreamWorks Animation LLC. All Rights Reserved.



